Commission on Travel Demand

Future of Work

Tuesday 13th June 2017

Noel Cass – Lancaster University

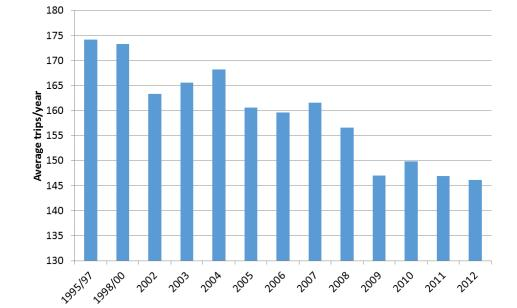
Julian Burkinshaw, Greg Marsden – ITS Leeds





Work and Travel

- Commute
 - 16% of all trips
 - 20% of all distance
- Average number of commute trips per person per week down 20% since 1998/92
- Average distance per commute trip up by 10%
- The average working day is longer
 - Part-time increase (16.3)
 - Full-time stagnant (37.5)
- Fewer people commute on 6 or more days.



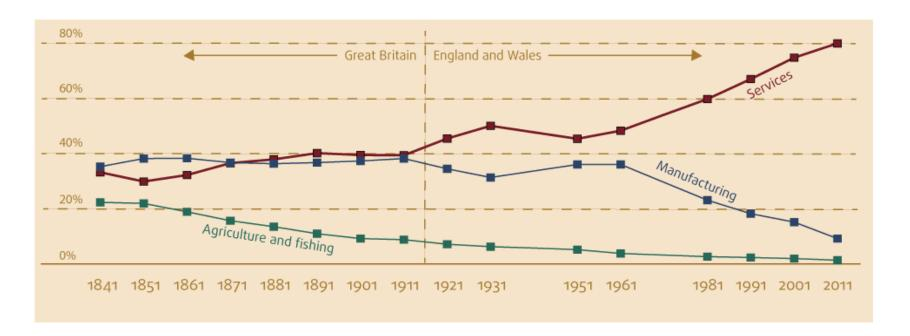




Shift to services

In 1841, most people worked in manufacturing and services...

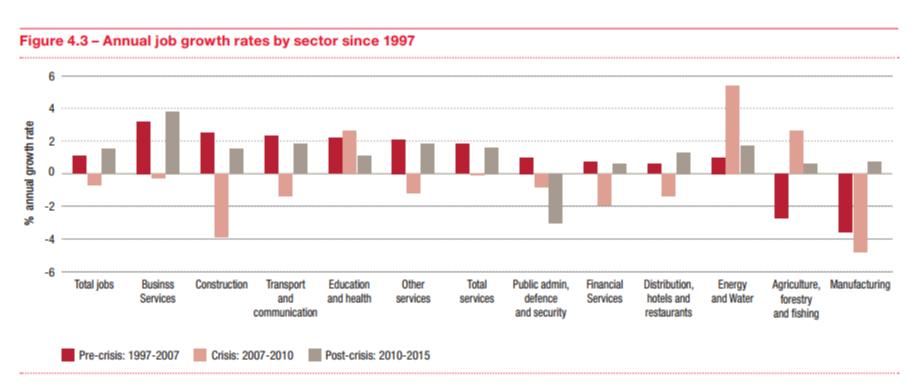
In 2011 over 80% of workers were in the service industry







Changing Sectoral Composition



Source: PwC analysis of ONS data

https://www.pwc.co.uk/assets/pdf/ukeo/ukeo-sectoral-employment-march-2016.pdf

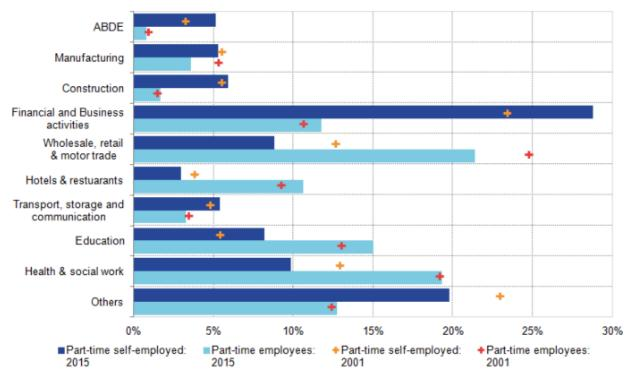




Trend to rising part-time

Figure 13: Share of the part-time self-employed and parttime employees by industry

Percentage, 2001 and 2015







Trend to rising self-employed

Figure 5: Self-employment as a proportion of total employment, by age group

Percentage and percentage points, 2001 and 2015 (lines) and change between 2001 and 2015 (bars)







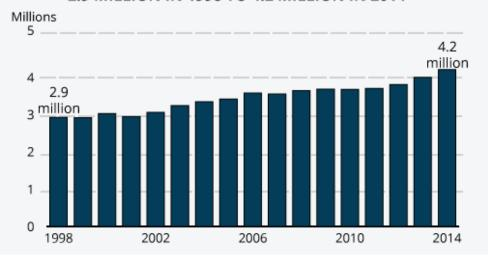
Trend to rise in home workers

IN JANUARY TO MARCH 2014 30 MILLION PEOPLE WERE IN WORK

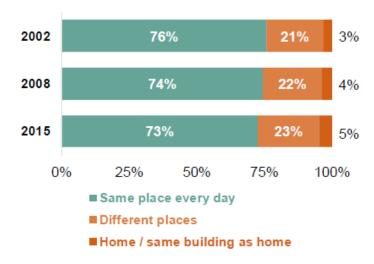
Home Workers Non-Home Workers



THE NUMBER OF HOME WORKERS HAS INCREASED FROM 2.9 MILLION IN 1998 TO 4.2 MILLION IN 2014



% of employed people, by workplace: England, 2002, 2008 and 2015 [NTS0804]

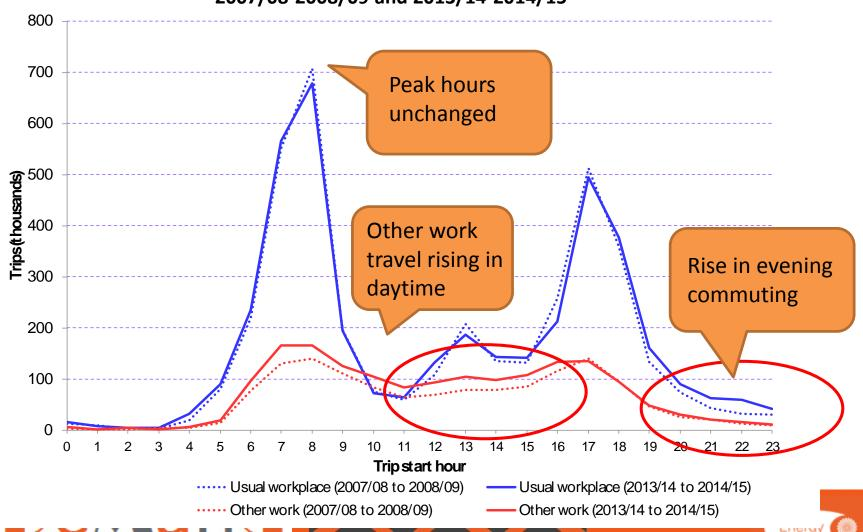







Resilient pattern of peaking however...

Work related trips by time of day, London residents 2007/08-2008/09 and 2013/14-2014/15











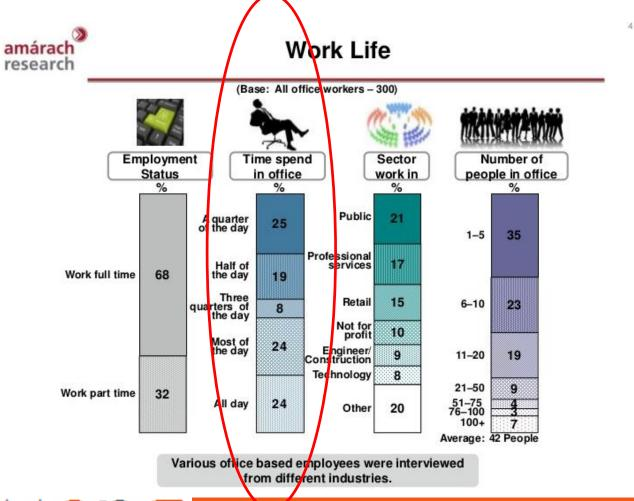
('Office' space at AirB&B HQ, exactly replicating the founders' first flatshare!)







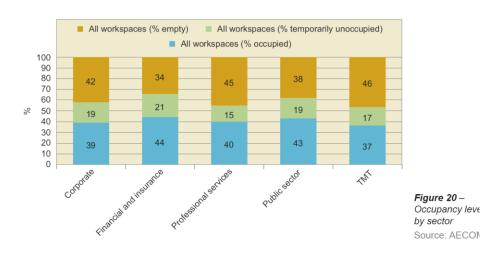
How much time do people spend in the office?







Low utilisation levels across all sectors



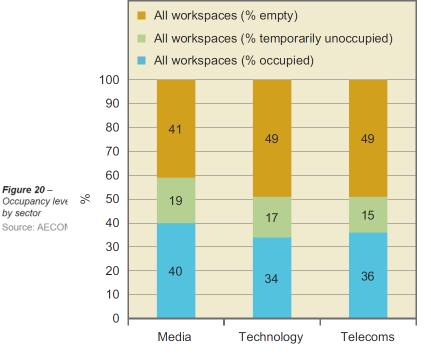


Figure 24 – Utilisation by sector

Source: AECOM

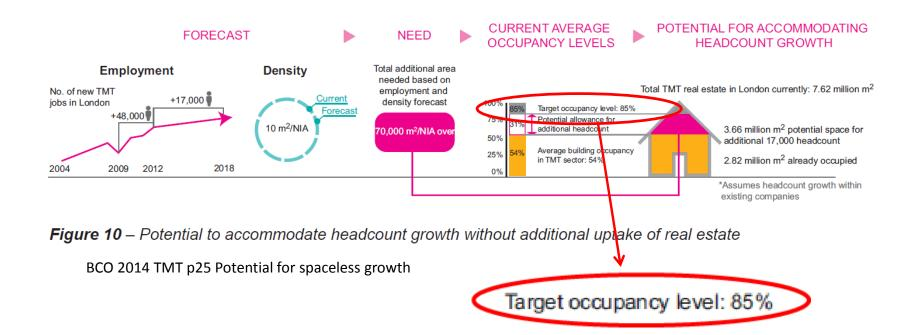
BCO 2014 TMT pp43-46 Utilisation levels by sector AECOM





'Spaceless growth'

Hypothesis: Increased numbers of staff can be fitted into 'headspace' – the under-occupation or utilisation of current office space...



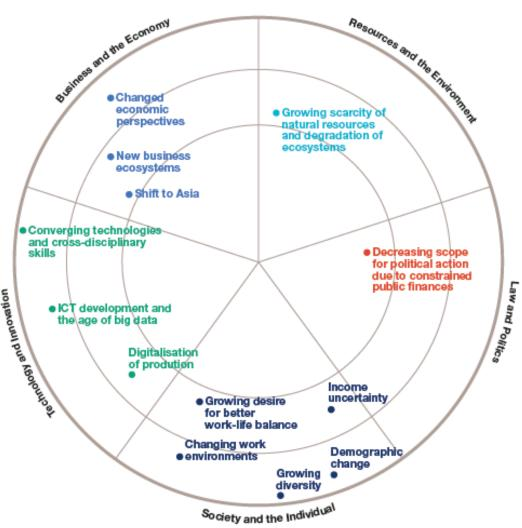




The Future of Work Jobs and Skills in 2030

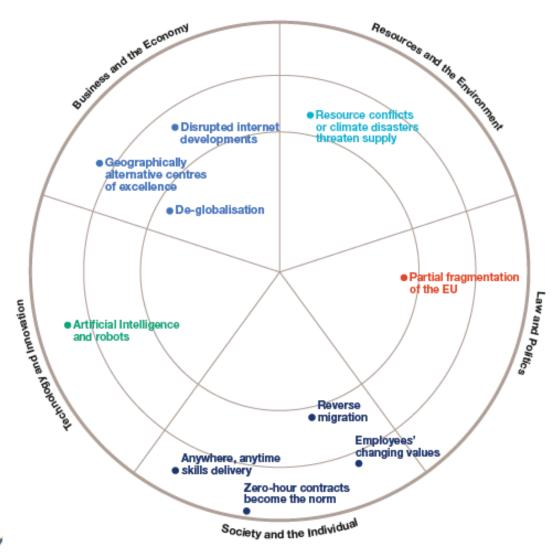
https://www.gov.uk/government/collections/the-future-of-jobs-and-skills

Trends shaping the future of UK jobs and skills up to 2030





Disruptions that could radically change the future of work







A Scenarios Approach

	Scenario One: Forced Flexibility	Scenario Two: The Great Divide	Scenario Three: Skills Activism	Somerio Four: Innovation Adaptation
Economic conditions	Moderate economic growth in the context of a volatile world economy	Sturdy UK recovery fuelled by high- tech and innovative business	Slow recovery following prolonged crisis	Stagnant economy within a turbulent international environment
Social conditions	Widening income gap, low-skilled workers are the most vulnerable	Two-tiered society with deep division between the economic 'haves' and 'have-nots'	Automation of professional work has hit medium to upper income groups hard	Decrease in income inequality as finan- cial sector strug- gles to compete internationally
Labour market context	Hourglass- shaped – ferocious competition for low-skilled positions and a hollowing out of the middle of the workforce	Competitive and attractive marketplace for high-skilled jobs, poor opportunities for the low-skilled	Significant disrup- tion to medium and highly skilled work. Jobs are mainly project-based with high turnover	Growing virtual workforces as a strategy for productivity in a low growth environment. Increased work intensity
Policy context	Easing of employment regulation and focus on job quantity rather than quality. Reduced public funding available for training and skills due to fiscal constraints	Liberal immigration policies and labour regulation create a supportive environment for business. Minimal public funding available for training and skills	Extensive gov- ernment-driven skills programme and investment to facilitate re-skilling, supportive employ- ment regulation strengthens em- ployee position	Commitment to skills development despite deficit reduction, government drive to re-engineer training and skills content and delivery to best fit need
Uptake of innovation	Focus on incre- mental innovation in UK businesses, across almost all UK sectors	Radical Innovation in life and material sciences driving economic growth	Disruptive IT auto- mation restructures professional tasks	Wide integration of cost-efficient ICT technologies to enable business survival
Education and training context	Greater commer- cial focus and responsiveness to employer needs, although fees are higher	Highly competitive and efficient, but also expensive which reduces access	Reform of system and expansion of access to all socio-economic backgrounds	Significant increase in online provision as a cost-effective option

Scongrio Two:

Spongrio Four

Spongeio One:



What might diverge?

- Widening gap between highly skilled and low skilled
- Longer periods of unemployment and more project based portfolio careers
- Increased casualisation of work and zero hours contracts
- Artificial intelligence removes some of need for current high end service jobs in accounting, insurance...
- Continuous education with shift to greater on-line or company supported provision





Questions

- What understanding of employment do we have in thinking about travel?
- Which of the dimensions of change do we represent?
- How important might changing employment futures be to travel demand futures?



